

# บริษัท อาร์ ซี แอล จำกัด (มหาชน)

### Regional Container Lines Public Company Limited

#### **Press Release for Financial Results 31 March 2021**

RCL is pleased to once again, announce a phenomenal profit of THB 2.94 billion for 1Q21. This amount surpasses the already unprecedented profit of THB 1.3 billion achieved in 4Q20. And to that matter, the profit of 1Q21 has already exceeded the whole year profit of 2020 by 68%.

As the global economies started to recover from the impacts of COVID-19 pandemic, RCL's handled volume grew 6% to 517,000 TEUs in 1Q21 from 489,000 TEUs in 1Q20. The average freight in 1Q21 jumped to THB 13,795 per TEU from a high THB 9,555 per TEU in 4Q20 and from a low THB 8,588 per TEU in 1Q20.

The above combined factors led to a record revenue of THB 7.2 billion in 1Q21 from THB 5.2 billion in 4Q20 or a 37% increase. Unlike 4Q20 which saw freight spikes caused mainly by scarcity of boxes, 1Q21 freight hike was intensified by additional scarcity of vessels. Congestions among ports became prevalent in 1Q21.

The revenue growth in 1Q21 was favorable mainly because of market conditions. However, with the cost control measures of the Group, the cost of freight and operation dropped by 2% to THB 3.87 billion from THB 3.94 billion in 1Q20. Another contributing factor was a lower expense on slot purchase which had been reduced by 49% to THB 264 million from THB 518 million as RCL deployed more of its own ships. Three second-handed ships were purchased and financed by the Group's own funds during 1Q21. Announcements of which have already been made to the public in the quarter. During the period of high charter-hire rates, owning more ships would be more beneficial to the overall operation and competition.

The bunker cost which is a major cost item in our operation was also favorable. The bunker cost per ton in 1Q21 was much lower than in 1Q20. While it was higher in 1Q21 than in 4Q20, the rise in freight rates during the same period more than compensated for it. Other fixed cost especially the compensation cost was higher in 1Q21, commensurate with the overall increase in revenue.

In summary, the positive developments that occurred in 4Q20 have continued very strongly into the year 2021 so that they made the 1Q21 profit of THB 2.94 billion the best ever quarterly result.

18 May 2021

Founded in 1979, RCL is a Thai based container shipping line. Listed on the Thai Stock Exchange since 1988, its core business is in the carriage of Shipper owned containers (SOC) and its own Carrier container containers (COC) in a service network that is fully Asia centric. RCL currently owns and operates a fleet of 45 vessels with sizes ranging between 200 TEUs and 6621 TEUs. It also has a fleet of 115,744 TEUs to support its own COC carriage as well. RCL operates a network of 69 offices made up of both owned and agency partner offices to support its operations. Today, RCL is recognised as amongst the leading SOC and Intra Asian operator by both peers and customers alike.



#### **REGIONAL CONTAINER LINES GROUP**

QUARTERLY EARNING STATEMENTS IN US\$ MILLION					(million US\$)
	1st Quarter	Half-Year	9 months	Year-End	1st Quarter
	2020	2020	2020	2020	2021
Freight income	133.7	254.4	381.8	546.6	234.4
Cost of freight and operations	(125.3)	(232.2)	(343.9)	(456.5)	(127.0)
Gross Profit	8.4	22.2	37.9	90.1	107.4
Gross Profit Margin	6.3%	8.7%	9.9%	16.5%	45.8%
Other income	0.6	2.2	2.7	3.8	1.3
Gain on exchange	1.4	0.8	1.7	1.9	0.7
Gain on sale of assets	0.6	1.1	1.6	1.9	0.0
Reversal of loss on impairment of assets	0.0	0.0	0.0	2.9	0.0
Total other income	2.6	4.1	6.0	10.5	2.0
Admin expenses	(7.8)	(13.4)	(20.9)	(36.1)	(11.2)
Unrealised gain/(loss) from changes in the fair value of Derivatives	(0.2)	(0.1)	(0.1)	0.0	0.1
Doubtful debt	0.1	(0.1)	(0.1)	(0.1)	0.0
Loss on impairment of Vessels and equipment, net	0.0	(0.1)	(0.1)	0.0	0.0
Total other expenses		(14.0)	(21.5)	(36.2)	(11.1)
	(7.9)			, ,	, ,
Interest expenses	(2.6)	(4.9)	(6.8)	(8.6)	(1.6)
Profit / (loss) before taxation	0.5	7.4	15.6	55.8	96.7
Income tax	(0.1)	(0.2)	(0.3)	(0.3)	(0.1)
Profit / (loss) after taxation	0.4	7.2	15.3	55.5	96.6
Minority interest	0.0	0.0	0.0	0.0	0.0
Net profit / (loss) attributable to members	0.4	7.2	15.3	55.5	96.6
COMPUTATION OF EBITDA		l .			
Profit / (loss) before taxation	0.5	7.4	15.6	55.8	96.7
Add: Impairment loss of assets	0.0	0.4	0.4	0.0	0.0
Less: Reversal of impairment loss of assets	0.0	0.0	0.0	(2.9)	0.0
Less: Unrealised (Gain) / Loss from changes in fair value of derivatives	0.2	0.1	0.1	0.0	(0.1)
Add: Interest	2.6	4.9	6.8	8.6	1.6
EBIT	3.3	12.8	22.9	61.5	98.2
Add: Amortisation	0.0	0.0	0.0	0.0	0.0
Add: Depreciation	11.9	24.1	36.6	49.0	12.1
EBITDA	15.2	36.9	59.5	110.5	110.3

# REGIONAL CONTAINER LINES PUBLIC COMPANY LIMITED AND ITS SUBSIDIARIES THAILAND

# INTERIM FINANCIAL STATEMENTS FOR THE THREE - MONTH PERIOD ENDED 31 MARCH 2021

AND

INDEPENDENT AUDITOR'S REPORT ON REVIEW OF INTERIM FINANCIAL INFORMATION

EXPRESSED IN

THAI BAHT

A. M. T. & Associates

สำนักงาน **เอ. เอ็ม. ที**่. แอสโซซิเอท

Accounting Management & Tax Services 491/27 Silom Plaza, Silom Road, Bangruk, Bangkok 10500, Thailand.

Tel: +66 (0) 2234-1676, 2234-1678, 2237-2132 • Fax: +66 (0) 2237-2133

INDEPENDENT AUDITOR'S REPORT ON REVIEW OF INTERIM FINANCIAL INFORMATION

To The Shareholders and Board of Directors of

**Regional Container Lines Public Company Limited** 

I have reviewed the accompanying consolidated statement of financial position of Regional Container

Lines Public Company Limited and its subsidiaries as of March 31, 2021, the related consolidated statements

of changes in equity, income, comprehensive income and cash flows for the three - month period ended March 31,

2021, as well as the condensed notes to the consolidated financial statements, and I have also reviewed the

separate financial information for the same period of Regional Container Lines Public Company Limited.

Management is responsible for the preparation and presentation of this interim financial information in accordance

with Accounting Standard 34 "Interim Financial Reporting" My responsibility is to express a conclusion on

this interim financial information based on my reviews.

Scope of review

I conducted my reviews in accordance with Standard on Review Engagements 2410, "Review of Interim

Financial Information Performed by the Independent Auditor of the Entity". A review of interim financial

information consists of making inquiries, primarily of persons responsible for financial and accounting

matters, and applying analytical and other review procedures. A review is substantially less in scope than an

audit conducted in accordance with auditing standards and consequently does not enable me to obtain

assurance that I would become aware of all significant matters that might be identified in an audit.

Accordingly, I do not express an audit opinion.

Conclusion

Based on my reviews, nothing has come to my attention that causes me to believe that the accompanying

interim financial information is not prepared, in all material respects, in accordance with Accounting

Standard 34 "Interim Financial Reporting".

(NATSARAK SAROCHANUNJEEN)

Certified Public Accountant

Registration No. 4563

A.M.T. & ASSOCIATES

Bangkok, Thailand

May 14, 2021

1

#### Regional Container Lines Public Company Limited and its subsidiaries Statements of financial position

As at 31 March 2021

(Unit:	Thousand	Raht)

		Consolidated fin	ancial statements	Separate finan	icial statements
		As at	As at	As at	As at
	Note	31 March 2021	31 December 2020	31 March 2021	31 December 2020
		(Unaudited	(Audited)	(Unaudited	(Audited)
		but reviewed)		but reviewed)	
Assets					
Current assets					
Cash and cash equivalents		3,171,523	2,586,633	783,054	189,523
Trade receivables - unrelated parties		2,770,185	2,193,975	5,090	7,883
Less: allowance for doubtful accounts		(55,439)	(53,158)		-
Trade receivables - unrelated parties, net	4	2,714,746	2,140,817	5,090	7,883
Trade receivables - related parties	4 and 15	208,977	159,815	2,002,135	1,541,800
Other receivables	15	434,179	288,105	317,092	276,716
Material supplies		298,474	187,424	17,375	16,742
Other current assets	15	53,893	44,733	278	307
Total current assets	•	6,881,792	5,407,527	3,125,024	2,032,971
Non - current assets	•	<u></u>			
Other non - current financial assets		10,644	10,206	-	-
Property investments held for investment		4,817	4,647		-
Investments in subsidiaries, net	6	-	-	6,435,847	6,170,611
Investments in associates	7.1	243,596	215,412	52,378	50,219
Investments in joint ventures	7.2	81,875	66,832	-	-
Other non - current receivables		28,512	32,925	-	-
Property and premises, net	8.1, 11 and 12	287,661	278,109	412	395
Vessels and equipment, net	8.2 and 12	10,735,268	10,415,572	5,939,355	5,728,031
Right - of - use assets, net	9	1,938,359	1,493,906	9,262	9,867
Intangible assets, net	10	2,144	-	-	-
Other non - current assets					
- Payment of advances for vessels and equipment	18.1 (c)	713,231	56,139	54,457	56,139
- Others	16	8,486	8,034	2,677	2,678
Total non - current assets		14,054,593	12,581,782	12,494,388	12,017,940
Total assets	20	20,936,385	17,989,309	15,619,412	14,050,911



The accompanying notes to interim financial statements are an integral part of these interim financial statements.

..... DIRECTOR .....

DIRECTOR

\_\_\_\_

# Regional Container Lines Public Company Limited and its subsidiaries Statements of financial position (continued) As at 31 March 2021

(Unit: Thousand Baht)

		Consolidated fir	ancial statements	Separate finar	icial statements
	•	As at	As at	As at	As at
	Note	31 March 2021	31 December 2020	31 March 2021	31 December 2020
		(Unaudited	(Audited)	(Unaudited	(Audited)
		but reviewed)		but reviewed)	
Liabilities and shareholders' equity					
Current liabilities					
Short - term loans from financial institutions	11	31,505	107,234	-	-
Trade payables - unrelated parties		3,925,939	3,390,559	76,503	73,151
Trade payables - related parties	15	21,391	12,584	-	-
Other payables					
- Accrued expenses		223,025	334,417	90,802	141,544
- Advance receipt	15	-	1,055	7,583,671	4,977,994
- Payable on purchase of assets		75,707	61,165	53,842	31,412
Current portion of long - term loans	12	548,036	1,210,574	295,335	1,031,771
Current portion of lease liabilities	13	747,740	489,156	3,992	4,016
Income tax payable		1,874	583	-	-
Other current financial liabilities	5	5,018	7,102	5,018	7,102
Other current liabilities		169,668	173,572	2,762	3,635
Total current liabilities		5,749,903	5,788,001	8,111,925	6,270,625
Non - current liabilities		•		<del></del>	
Long - term loans, net of current portion	12	1,307,963	1,952,718	885,449	1,439,370
Lease liabilities - net of current portion	13	1,312,192	1,111,872	5,579	6,557
Deferred tax liabilities	16	9,004	8,657	-	-
Provisions for employee benefits	14	55,368	54,229	51,161	50,210
Total non - current liabilities		2,684,527	3,127,476	942,189	1,496,137
Total liabilities	20	8,434,430	8,915,477	9,054,114	7,766,762



The accompanying notes to interim financial statements are an integral part of these interim financial statements.

..... DIRECTOR .....

# Regional Container Lines Public Company Limited and its subsidiaries Statements of financial position (continued) As at 31 March 2021

(Unit: Thousand Baht)

				(-	inii inououna buni,
•		Consolidated fin	ancial statements	Separate finan	cial statements
		As at	As at	As at	As at
	Note	31 March 2021	31 December 2020	31 March 2021	31 December 2020
		(Unaudited	(Audited)	(Unaudited	(Audited)
		but reviewed)		but reviewed)	
Shareholders' equity					
Share capital					
Registered					
828,750,000 ordinary shares of Baht 1 each		828,750	828,750	828,750	828,750
Issued and fully paid - up					
828,750,000 ordinary shares of Baht 1 each		828,750	828,750	828,750	828,750
Share premium		4,982,964	4,982,964	4,982,964	4,982,964
Retained earnings					
Appropriated - legal reserve		71,300	71,300	71,300	71,300
Unappropriated		7,180,262	4,238,684	1,230,534	1,219,871
Other components of equity		(566,932)	(1,053,842)	(548,250)	(818,736)
Total equity of parent Company's shareholders		12,496,344	9,067,856	6,565,298	6,284,149
Non - controlling interests		5,611	5,976	-	<u>-</u>
Total shareholders' equity		12,501,955	9,073,832	6,565,298	6,284,149
Total liabilities and shareholders' equity	20	20,936,385	17,989,309	15,619,412	14,050,911



The accompanying potes to interim financial statements are an integral part of these interim financial statements.

Mr.Sumate Tanthuwanit
Director

Mr.Sutep Tranantasin

Director

4

# Regional Container Lines Public Company Limited and its subsidiaries

Statements of changes in equity

For the three - month period ended 31 March 2021

(Unit: Thousand Baht)

Consolidated financial statements

				Consolinated Infancial statements			
		Equity	Equity holders of parent company	ompany			
				Other components of equity	Total equity		
Issued and		Retained	Retained earnings	Other comprehensive income (loss)	of the parent		Total
fully paid - up		Appropriated -		Exchange differences on	Company's	Non - controlling	shareholder's
share capital	Share premium	legal reserve	Unappropriated	translating financial statetment	shareholder	interests	equity
828,750	4,982,964	66,300	2,495,401	(973,060)	7,400,355	5,014	7,405,369
	1	1	12,253	601,723	613,976	833	614,809
828,750	4,982,964	66,300	2,507,654	(371,337)	8,014,331	5,847	8,020,178
828,750	4,982,964	71,300	4,238,684	(1,053,842)	9,067,856	5,976	9,073,832
	,	1	2,941,578	486,910	3,428,488	(365)	3,428,123
828,750	4,982,964	71,300	7,180,262	(566,932)	12,496,344	5,611	12,501,955

Total comprehensive income (loss) for the period

Balance as at 31 March 2020

Balance as at 1 January 2020

Total comprehensive income (loss) for the period

Balance as at 31 March 2021

Balance as at 1 January 2021

STE MESTING THE STEEL ST

In financial statements are an integral part of these interim financial statements.  $\bigwedge$ 

The accon

DIRECTOR

DIRECTOR

/Sumate Tanthuwanit Director

Mr.Sutep Tranantasin Director

S

# Regional Container Lines Public Company Limited and its subsidiaries

Statements of changes in equity (continued)

For the three - month period ended 31 March 2021

(Unit: Thousand Baht)

			Separa	Separate financial statements	nts	
					Other components of equity	
	Issued and		Retained	Retained earnings	Other comprehensive income (loss)	Total
	fully paid - up		Appropriated -		Exchange differences on	shareholder's
,	share capital	Share premium	legal reserve	Unappropriated	translating financial statetment	equity
Balance as at 1 January 2020	828,750	4,982,964	992	1,170,506	(790,994)	6,257,526
Total comprehensive income (loss) for the period	5	-		30,301	516,802	547,103
Balance as at 31 March 2020	828,750	4,982,964	99,300	1,200,807	(274,192)	6,804,629
Balance as at 1 January 2021	828,750	4,982,964	71,300	1,219,871	(818,736)	6,284,149
Total comprehensive income (loss) for the period	·	1	ı	10,663	270,486	281,149
Balance as at 31 March 2021	828,750	4,982,964	71,300	1,230,534	(548,250)	6,565,298



financial statements are an integral part of these interim financial statements.  $\bigwedge /$ 

The accom

DIRECTOR

DIRECTOR

Mr.Sutep Tranantasin Director

> Sumate Tanthuwanit Director

9

### Regional Container Lines Public Company Limited and its subsidiaries Statements of income

#### For the three - month period ended 31 March 2021

(Unit: Thousand Baht)

		Consolidated finance	cial statements	Separate financia	l statements
		For the three - mo	nth periods	For the three - mo	onth periods
		ended 31 M	Iarch	ended 31 M	larch
	Note	2021	2020	2021	2020
Revenues	•				
Freight income	15	7,138,418	4,201,046	388,468	333,586
Other income					
Gain on exchange rate		19,691	44,566	-	37,830
Gain on sales of assets		1,197	18,291	-	-
Interest income		549	797	193	2
Others		8,489	2,406	1	
Total revenues		7,168,344	4,267,106	388,662	371,418
Expenses					
Cost of freight and operations	15	3,866,357	3,937,638	226,417	230,731
Administrative expenses	15	341,590	246,954	108,388	64,731
Other expense - loss on exchange rate		-		22,142	
Total expenses		4,207,947	4,184,592	356,947	295,462
Profit (loss) from operating activities		2,960,397	82,514	31,715	75,956
Finance costs		(48,933)	(81,332)	(23,361)	(40,756)
Gain (loss) from changes in fair value of derivatives	5	2,309	(4,899)	2,309	(4,899)
Reversal of impairment loss (impairment loss)					
determined in accordance with TFRS 9		. 33	3,952	=	-
Share of profit (loss) from investments in associates	7.1	18,290	5,379	· -	-
Share of profit (loss) from investments in joint ventures	7.2	11,762	9,596	-	-
Profit (loss) before income tax expenses		2,943,858	15,210	10,663	30,301
Tax income (expenses)	16	(2,757)	(2,512)	-	-
Profit (loss) for the periods	20	2,941,101	12,698	10,663	30,301
Profit (loss) for the periods attributable to:					
Equity holders of the parent		2,941,578	12,253	10,663	30,301
Non - controlling interests		(477)	445	-	-
		2,941,101	12,698	10,663	30,301
Basic earnings (loss) per share					
Profit (loss) attributable to equity holders of the parent (Baht)		3.549	0.015	0.013	0.037
The weighted average number of ordinary shares (Thousand s	hare)	828,750	828,750	828,750	828,750



The accompanying notes to interim financial statements are an integral part of these interim financial statements.

.....DIRECTO

MAI

(Unaudited but reviewed)

## Regional Container Lines Public Company Limited and its subsidiaries Statements of comprehensive income

For the three - month period ended 31 March 2021

(Unit: Thousand Baht)

			(,	
	Consolidated finan	cial statements	Separate financial statements	
	For the three - me	onth periods	For the three - month periods	
	ended 31 I	March	ended 31 I	March
	2021	2020	2021	2020
Profit (loss) for the periods	2,941,101	12,698	10,663	30,301
Other comprehensive income (loss):				<u>,                                      </u>
Item that will be reclassified subsequently to profit or loss:				
Exchange differences on translating financial statement	487,022	602,111	270,486	516,802
Total item that will be reclassified subsequently to profit or loss	487,022	602,111	270,486	516,802
Other comprehensive income (loss) for the periods	487,022	602,111	270,486	516,802
Total comprehensive income (loss) for the periods	3,428,123	614,809	281,149	547,103
Total comprehensive income (loss) for the periods attributable to:				
Equity holders of the parent	3,428,488	613,976	281,149	547,103
Non - controlling interests	(365)	833	_	_
	3,428,123	614,809	281,149	547,103



The accompanying notes to interim linancial statements are an integral part of these interim financial statements.

Mr.Symate Tanthuwanit Director

..... DIRECTOR .....

Trah

## Regional Container Lines Public Company Limited and its subsidiaries Statements of cash flows

#### For the three - month period ended 31 March 2021

(Unit: Thousand Baht)

	Consolidated finance	cial statements	Separate financia	l statements
	For the three - mo		For the three - mo	
	ended 31 March		ended 31 March	
	2021	2020	2021	2020
Cash flows from operating activities			-	
Profit (loss) for the periods	2,941,101	12,698	10,663	30,301
Adjustments to reconcile profit (loss) for the periods				
to net cash provided by (used in) operating activities:				
Depreciation	368,906	373,381	98,784	101,967
Amortization	62	-	.=	-
Loss (gain) on sales and write - off of assets	(1,197)	(18,291)	133	-
Bad debt and doubtful accounts (reversal)	(33)	(3,952)	-	-
Gain (loss) from changes in fair value of derivatives	(2,309)	4,899	(2,309)	4,899
Unrealized loss (gain) on exchange rate	(71,445)	(40,530)	14,104	(38,628)
Share of profit (loss) from investments in associates	(18,290)	(5,379)	-	-
Share of profit (loss) from investments in joint ventures	(11,762)	(9,596)	-	-
Provisions for employee benefits	2,526	2,599	2,338	2,388
Interest income	(549)	(797)	(193)	(2)
Finance costs	48,933	81,332	23,361	40,756
Tax expenses (income)	2,757	2,512	-	-
Profit (loss) from operating activities before changes in operating				
assets and liabilities	3,258,700	398,876	146,881	141,681
Operating assets decrease (increase)				
Trade receivables - unrelated parties	(490,701)	(363,571)	2,793	(5,665)
Trade receivables - related parties	(49,162)	(38,035)	(394,063)	(304,236)
Other receivables	(145,857)	15,714	(29,044)	(56,125)
Material supplies	(111,050)	(125,348)	(633)	(23,793)
Other current assets	(8,249)	(1,292)	29	21
Other non - current assets	(453)	(321)	-	(45)
Operating liabilities increase (decrease)	, ,	, ,		
Trade payable - unrelated parties	519,681	556,396	(12,390)	26,954
Trade payable - related parties	8,807	(6,261)	-	
Other payables - accrued expenses	(98,612)	(2,960)	(38,543)	4,734
Advance receipt	(1,055)	(481)	2,391,750	463,781
Other current liabilities	(1,819)	5,949	(873)	(1,635)
Employee benefit obligation paid	(1,387)	(2,815)	(1,387)	(2,815)
Cash received (paid) from operating activities	2,878,843	435,851	2,064,520	242,857
Net cash received (paid) for income tax	(2,380)	.(385)	-	
Net cash provided by (used in) operating activities (NOTO)	2,876,463	435,466	2,064,520	242,857

The accompanying notes to interm financial statements are an integral part of these interim financial statements.

.....DIRECTOR .....

My

## Regional Container Lines Public Company Limited and its subsidiaries Statements of cash flows (continued)

For the three - month period ended 31 March 2021

(Unit: Thousand Baht)

	Consolidated financial statements		Separate financial statements		
	For the three - mo	nth periods	For the three - month periods		
	ended 31 March		ended 31 M	larch	
	2021	2020	2021	2020	
Cash flows from investing activities			-		
Cash received from sales of assets	33,957	97,209	-	-	
Purchase of property, premises, vessels and equipment	(31,516)	(7,297)	(12,169)	(4,300)	
Purchase of intangible assets	(2,134)	-	-	-	
Payment of payable on purchase of assets	(45,030)	(103,809)	(15,038)	(41,679)	
Payment of advances for vessels and equipment	(649,347)	(27,409)	(12,667)	(27,409)	
Interest received	332	532	21	2	
Net cash provided by (used in) investing activities	(693,738)	(40,774)	(39,853)	(73,386)	
Cash flows from financing activities					
Increase (decrease) in short - term loans from financial institutions	(77,644)	314	-	-	
Payment of lease liabilities	(128,871)	(171,719)	(1,003)	(1,128)	
Increase (decrease) in long - term loans	(1,392,722)	(113,406)	(1,347,698)	(114,555)	
Finance costs paid	(51,948)	(56,691)	(25,828)	(40,384)	
Net cash provided by (used in) financing activities	(1,651,185)	(341,502)	(1,374,529)	(156,067)	
Exchange differences on translating financial statetment	53,350	14,624	(56,607)	(7,355)	
Net increase (decrease) in cash and cash equivalents	584,890	67,814	593,531	6,049	
Cash and cash equivalents at beginning of periods	2,586,633	1,144,027	189,523	57,865	
Cash and cash equivalents at end of periods	3,171,523	1,211,841	783,054	63,914	
Supplemental disclosures of cash flows information:					
Activities not affecting cash:					
Increase in payable on purchase of assets from					
purchase of vessels and equipment	73,168	-	52,036	-	
Effects of the adopted of TFRS 16:					
- Increase in right - of - use assets	(507,100)	(1,636,945)	-	(11,789)	
- Decrease in vessels and equipment - net	-	1,422,088	-	-	
- Increase in lease liabilities	507,100	258,105	-	11,789	
- Decrease in provision for onerous contracts	-	(43,248)	-	_	



The accompanying notes to interim financial statements are an integral part of these interim financial statements.

Mr.Sumate Tanthuwanit

Director

Mr.Sutep Tranantasin

Director

# Regional Container Lines Public Company Limited and its subsidiaries Notes to interim financial statements For the three - month period ended 31 March 2021

#### 1. General information

#### 1.1 General matter

Regional Container Lines Public Company Limited ("the Company") was incorporated as a public limited company under Thai laws. The Company operates its business in Thailand and other countries in South China Sea and its principal activity is in the business of international vessel operations. The Company's registered address is 127/35 Ratchadapisek Road, Chongnonsi, Yannawa, Bangkok.

#### 1.2 Coronavirus disease 2019 Pandemic

The Coronavirus disease 2019 (COVID-19) pandemic is continuing to evolve, resulting in an economic slowdown and adversely impacting most businesses and industries. This situation may bring uncertainties and have an impact on the environment in which the group operates. Nevertheless, the Group's management will continue to monitor the ongoing developments and regularly assess the financial impact in respect of the valuation of assets, provisions and contingent liabilities, and has used estimates and judgement in respect of various issues as the situation has evolved.

#### 1.3 Basis for the preparation of the interim financial statements

These interim financial statements are prepared in accordance with Accounting Standards No. 34 "Interim Financial Reporting", with the Company choosing to present condensed interim financial statements. However, the Company has presented the statements of financial position, changes in shareholders' equity, income, comprehensive income and cash flows in the same format as that used for the annual financial statements.

These interim financial statements are presented in Thai Baht which is different from the functional currency of the Company, which is US Dollar. The presentation is in Thai Baht in accordance with the regulatory requirements in Thailand.

The USD functional currency interim financial statements are translated into the Thai Baht presentation currency financial statements at the rate of exchange prevailing at the end of reporting period in respect of assets and liabilities, and the transactions in the income statements and statements of comprehensive income are translated at the average exchange rates of each period, differences being recorded as "Exchange differences on translating financial statement" in other comprehensive income, other component of shareholders' equity.

The interim financial statements are intended to provide information additional to that included in the latest annual financial statements. Accordingly, they focus on new activities, events and circumstances so as not to duplicate information previously reported. These interim financial statement should therefore be read in conjunction with the financial statements for the year ended 31 December 2020.

An English language version of the interim financial statements has been prepared from the statutory interim financial statements that were issued in Thai language. In case of conflict or difference in understanding, the interim financial statements in Thai language shall prevail.

.. DIRECTOR

Mr.Sumate Tanthuwanit
Director

Mr. Sutep Tranantasin
Director

#### 1.4 Basis of consolidation

These interim consolidated financial statements include the financial statements of Regional Container Lines Public Company Limited and its subsidiaries ("the Group") and have been prepared on the same basis as that applied for the consolidated financial statements for the year ended 31 December 2020.

#### 1.5 Adoption of new financial reporting standards

#### 1.5.1 Financial Reporting Standards which are effective in the current period

During the period, the Group has adopted the revised and new financial reporting standards and interpretations which are effective for fiscal years beginning on or after 1 January 2021. These financial reporting standards were aimed at alignment with the corresponding International Financial Reporting Standards with most of the changes directed towards clarifying accounting treatment and providing accounting guidance for users of the standards. The adoption of these financial reporting standards does not have any significant impact on the Group's financial statements.

#### 1.5.2 Financial Reporting Standards which are not effective for the current period

During the period, the Federation of Accounting professions has revised TFRS 16 Lease, which is effective for financial statements period beginning on or after 1 January 2022.

The management of the Group has assessed that the TFRS will not material impact on the financial statements when it is applied.

#### 2. Significant accounting policies

The interim financial statements are prepared by using the same accounting policies and methods of computation as were used for the financial statements for the year ended 31 December 2020. Except, in the 1<sup>st</sup> quarter of year 2021, the Company and its subsidiaries has decided to discontinue application of the Accounting Guidance on Temporary Relief Measures for Accounting Alternatives in Response to the Impact of the COVID-19 Pandemic for all temporary relief measures on accounting alternatives, which the Company and its subsidiaries had complied in year 2020, due to the expiration of the period of use of relief measures, which the cancellation of the said Accounting Guidance with no significant impact on the Company and its subsidiaries's financial statements.

#### 3. Change in accounting estimation

During the period, the Group changed the estimated residual value of the vessels. This change was made so that the residual value of the vessels would approximate market value. The effect of the change is to increase net income of the Group and the Company for the three - month period ended 31 March 2021 by Baht 9.6 million and Baht 3.5 million, respectively (Baht 0.012 per share and Baht 0.004 per share, respectively).

DIRECTOR

DIRECTOR

12

#### 4. Trade receivables

The balances of trade receivables - unrelated parties are classified by aging as follows:


(Unit: Thousand Baht)

	Conso	lidated	Sepa	arate
	financial	statements	financial s	statements
	As at	As at	As at	As at
	31 March	31 December 31 March	31 December	
	2021	2020	2021	2020
	(Unaudited	(Audited)	(Unaudited	(Audited)
	but reviewed)		but reviewed)	
Under 90 days	2,621,416	2,041,831	5,090	2,256
91 - 180 days	43,005	48,133	-	-
181 - 365 days	13,474	24,431	-	5,627
Over 365 days	92,290	79,580		
Total	2,770,185	2,193,975	5,090	7,883
<u>Less</u> Allowance for doubtful accounts	(55,439)	(53,158)		
Net	2,714,746	2,140,817	5,090	7,883

The balances of trade receivables - related parties are classified by aging as follows:

(Unit: Thousand Baht)

	Conso	lidated	Separate		
	financial	statements	financial statements		
	As at As at		As at	As at	
	31 March	31 December	31 March	31 December	
	2021	2020	2021	2020	
	(Unaudited	(Audited)	(Unaudited	(Audited)	
•	but reviewed)		but reviewed)		
Under 90 days	208,977	159,815	394,063	301,052	
91 - 180 days	-	-	313,993	302,181	
181 - 365 days	-	-	612,738	565,234	
Over 365 days			681,341	373,333	
Total	208,977	159,815	2,002,135	1,541,800	



#### 5. Gain (loss) from changes in fair value of derivatives

(Unit: Thousand Baht)

Consolidated	Separate
financial statement	financial statement
(7,102)	(7,102)
2,309	2,309
(225)	(225)
(5,018)	(5,018)
	financial statement (7,102) 2,309 (225)

#### 6. Investments in subsidiaries, net

(Unit: Million Baht)

			Sepa	rate financial sta	atements		_	
	,		Perc	entage			Divide	end for
			direct	y owned			the three	- month
	Paid - u	p capital	by the Company		С	ost	periods ended	
	As at	As at	As at	As at	As at	As at		
	31 March	31 December	31 March	31 December	31 March	31 December	31 March	31 March
Company's name	2021	2020	2021	2020	2021	2020	2021	2020
			Percent	Percent	(Unaudited	(Audited)	,	
					but reviewed)			
Subsidiaries operating in Thailand		•	•					
a) Asian Bulk Shipping Co., Ltd.	Baht 25 Million	Baht 25 Million	51	51	12	12	-	-
b) RCL Logistics Co., Ltd.	Baht 5 Million	Baht 5 Million	100	100	5	4	-	-
Subsidiaries operating in Singapore								
c) RCL Investment Pte. Ltd.	S\$ 10	S\$ 10						
	Million	Million	100	100	224	215	-	-
d) Regional Container Lines Pte. Ltd.	S\$ 136.5	S\$ 136.5				•		
	Million	Million	100	100	4,986	4,781	-	· -
e) RCL Feeder Pte. Ltd.	USD 138.6	USD 138.6						
•	Million	Million	27	27	1,079	1,034	-	-
f) RCL Shipmanagement Pte. Ltd.	S\$ 0.3	S\$ 0.3						
	Million	Million	100	100	101	97	-	-
Subsidiary operating in Hong Kong								
g) Regional Container Lines (H.K.) Ltd.	HK\$ 20	HK\$ 20						
	Million	Million	100	100	228	219	_	_
					6,635	6,362	-	-
Less: Allowance for impairment					(199)	(191)		1
Total investments in subsidiaries, net					6,436	6,171	-	
	=						:	



Movement in the investments in subsidiaries for the three - month period ended 31 March 2021 are summarized below:

	(Unit: Thousand Baht)
Investment as at 31 December 2020 (audited)	6,170,611
Exchange differences on translating financial statement	265,236
Investment as at 31 March 2021 (unaudited but reviewed)	6,435,847

In the 2<sup>nd</sup> quarter of 2020, the Company purchase of investments in RCL Shipmanagement Pte. Ltd. from RCL Investment Pte. Ltd. with book value.

As at 31 March 2021 and 31 December 2020, the Company provided the allowance for impairment of RCL Investment Pte. Ltd. which is the subsidiary in Singapore. During year 2020, RCL Investment Pte. Ltd. is a dormant company and under the process of dissolution.

On 13 November 2020, the Board of Directors of the Company approved to revoke the process of dissolution, due to the Company might have a plan for RCL Investment Pte. Ltd. to operate business in the future.

#### 7. Investments in associates and joint ventures

#### 7.1 Investments in associates

	Paid -	up capital	directl	entage y owned Company	Cost	method	Equity	method	Divide the three	illion Baht) end for e - month s ended
	As at	As at	As at	As at	As at	As at	As at	As at		
Camanania mana	31 March	31 December		31 December		31 December				31 March
Company's name	2021	2020	Percent	Percent	(Unaudited	(Audited)	2021	2020	2021	2020
			1 or com	10.00	but reviewed)	• •				
Investment in associates of the Company										
TIPS Co., Ltd.	Baht	Baht								
(Port operating)	100	100								
	Million	Million	22	22	52	50	244	215		
Total investment in associates of the Comp	any				52	50	244	215	-	
Investment in associates of the subsidiaries	3									
Pu Chao Container Terminal Co., Ltd.	Baht 30	Baht 30								
(Port operating)	Million	Million	49	49	15	15	-	-	-	-
N - Square RCL Logistics Co., Ltd.	Baht 5	Baht 5								
(Warehouse operating)	Million	Million	40	40	2	2		<u>-</u>		
Total investment in associates of the subsid	diaries				17	17				
Total investment in associates					69	67	244	215		
	••-						-			

DIRECTOR

Movements in the investment in associates for the three - month period ended 31 March 2021 are summarized below:

(Unit: Thousand Dani	(Unit:	Thousand Baht
----------------------	--------	---------------

	Consolidated financial statements	Separate financial statements
Investment as at 31 December 2020 (audited)	215,412	50,219
Dividend income	-	-
Share of profit under equity method	18,290	-
Exchange differences on translating financial statement	9,894	2,159
Investment as at 31 March 2021 (unaudited but reviewed)	243,596	52,378

#### 7.2 <u>Investments in joint ventures</u>


(Unit: Million Baht)

	Consolidated financial statements							
			Pero	entage		·	Divid	lend for
			direct	ly owned			the three	e - month
	Paid - u	p capital	by the	Company	Equity	method	period	s ended
	As at	As at	As at	As at	As at	As at		
	31 March	31 December	31 March	31 December	31 March	31 December	31 March	31 March
Company's name	2021	2020	2021	2020	2021	2020	2021	2020
			Percent	Percent				
Investment in joint ventures of the subsidiaries								
RCL Agencies (India) Private Limited	INR	INR						
(Shipping agent and providing transportation	40	40						
and cargo handling services)	Million	Million	55	55	45	38	-	-
RCL Agencies East India Private Limited	INR	INR						
(Shipping agent and providing transportation	15	15						
and cargo handling services)	Million	Million	55	55	37	29		<del></del>
Total investment in joint ventures					82	67	-	

Movements in the investment in joint ventures for the three - month period ended 31 March 2021 are summarized below:

(Unit: Thousand Baht)

	Consolidated financial statements	Separate financial statements
Investment as at 31 December 2020 (audited)	66,832	-
Dividend income	-	-
Share of profit under equity method	11,762	-
Exchange differences on translating financial statement	3,281	· _
Investment as at 31 March 2021 (unaudited but reviewed)	81,875	



#### 8. Property, premises, vessels and equipment, net

#### 8.1 Property and premises, net

(Unit: Thousand Baht)

	Consolidated financial statements	Separate financial statements
Net book value as at 31 December 2020 (audited)	278,109	395
Add Acquisitions during period - at cost	-	-
<u>Less</u> Depreciation for the period	(1,747)	-
Exchange differences on translating financial statement	11,299	17
Net book value as at 31 March 2021 (unaudited but reviewed)	287,661	412

The subsidiaries have mortgaged the above properties to secure credit facilities.

#### 8.2 Vessels and equipment, net

(Unit: Thousand Baht)


		(Ome: Thousand Bane)
	Consolidated financial statements	Separate financial statements
Net book value as at 31 December 2020 (audited)	10,415,572	5,728,031
Add Acquisitions during period - at cost	104,684	64,205
<u>Less</u> Sale during period - at net book value	(27,127)	(133)
Depreciation for the period	(227,670)	(97,789)
Exchange differences on translating financial statement	469,809	245,041
Net book value as at 31 March 2021 (unaudited but reviewed)	10,735,268	5,939,355

The Group has mortgaged most of their vessels to secure credit facilities granted to the Group.

Depreciation in the statements of income for the three - month period ended 31 March 2021 and 2020 consisted of the following:

(Unit: Thousand Baht)

	Consolidated financial statements		Separate finance	al statements	
	2021	2020	2021	2020	
Depreciation included in		•			
Cost of freight and operations	226,126	240,911	97,284	100,301	
Administrative expenses	3,291	3,542	505	611	
Total	229,417	244,453	97,789	100,912	



**Director** 

(Unit: Thousand USD)

	Consolidated financial statements		Separate financial statemen	
	2021	2020	2021	2020
Depreciation included in				
Cost of freight and operations	7,426	7,664	3,195	3,191
Administrative expenses	108	113	17	19
Total	7,534	7,777	3,212	3,210

#### 9. Right - of - use assets, net

	Consolidated	(Unit: Thousand Baht) Separate
	financial statements	financial statements
Net book value as at 31 December 2020 (audited)	1,493,906	9,867
Add Increased during period - at cost	507,100	-
Less Depreciation for the period	(139,489)	(995)
Exchange differences on translating financial statement	76,842	390
Net book value as at 31 March 2021 (unaudited but reviewed)	1,938,359	9,262

The following are the amounts recognised in profit or loss for the three - month period ended 31 March 2021 and 2020.

(Unit: Thousand Baht)

	Consolidated financial statements		Separate finance	ial statements
	2021	2020	2021	2020
Depreciation of right - of - use assets	139,489	128,928	995	1,055
Interest expense on lease liabilities	19,928	25,245	153	172
Expense relating to short-term lease and			•	
leases of low - value assets	411,902	337,138	220	178
Total	571,319	491,311	1,368	1,405

			(Unit : T	housand USD)
	Consolidated fina	ncial statements	Separate finance	ial statements
	2021	2020	2021	2020
Depreciation of right - of - use assets	4,581	4,102	33	34
Interest expense on lease liabilities	654	803	5	5
Expense relating to short-term lease and				
leases of low - value assets	13,528	10,725	7	6
Total Tin (HUI) OW.	18,763	15,630	45	45

Mr.Samate Tanthuwanit

**Director** 

#### 10. Intangible assets, net

		(Unit: Thousand Baht)
	Consolidated	Separate
	financial statements	financial statements
Computer software		
Net book value as at 31 December 2020 (audited)	-	-
Add Increased during period - at cost	2,134	-
Less Amortization for the period	(62)	-
Exchange differences on translating financial statement	72	
Net book value as at 31 March 2021 (unaudited but reviewed)	2,144	
Net book value as at 31 December 2020 (audited)  Add Increased during period - at cost  Less Amortization for the period  Exchange differences on translating financial statement	- 2,134 (62) 72	financial statements

As at 31 March 2021 and 31 December 2020, computer software have been fully amortized but are still in use. The original cost of those asset amounted to approximately Baht 331 million and Baht 318 million, respectively.

#### 11. Short - term loans from financial institutions

Short - term loan

Total

		(Unit: Thousand Bal		
Conso	lidated	Separate		
financial :	statements	financial statements		
As at	As at	As at	As at	
31 March	31 December	31 March	31 December	
2021	2020	2021	2020	
(Unaudited but reviewed)	(Audited)	(Unaudited but reviewed)	(Audited)	
31,505	107,234			
31,505	107,234	-	<del>-</del> .	

As at 31 March 2021 and 31 December 2020, short - term loan is loan from a financial institution amounting to USD 1.00 million and USD 3.55 million with interest at the rate of LIBOR+4.15% p.a. and LIBOR+4.50% p.a., respectively is secured by office building subsidiaries.

DIRECTOR

DIRECTOR

#### 12. Long - term loans

(Unit: Thousand Baht)

	Consolidated financial statements		Separate financial statements	
	As at	As at	As at	As at
	31 March 2021	31 December 2020	31 March 2021	31 December 2020
	(Unaudited	(Audited)	(Unaudited	(Audited)
	but reviewed)		but reviewed)	
Loans of the Company				
1) USD 5.1 million loan (2020: USD 6.5 million),				
repayable quarterly until the year 2021.	159,253	197,562	159,253	197,562
2) USD - million loan (2020: USD 14.5 million),				
repayable quarterly until the year 2027.	-	436,685	-	436,685
3) USD - million loan (2020: USD 25.4 million),				
repayable quarterly until the year 2026.	-	766,075	-	766,075
4) USD 3.8 million loan (2020: USD 4.1 million),				
repayable quarterly until the year 2026.	120,903	124,103	120,903	124,103
5) USD 11.0 million loan (2020: USD 11.2 million),				
repayable quarterly until the year 2029.	345,612	338,920	345,612	338,920
6) USD 11.0 million loan (2020: USD 13.2 million),				
repayable quarterly until the year 2029.	345,612	399,334	345,612	399,334
7) USD 2.4 million loan (2020: USD 2.6 million),				
repayable quarterly until the year 2023.	76,794	79,293	76,794	79,293
8) USD 2.7 million loan (2020: USD 2.7 million),				
repayable quarterly until the year 2027.	83,489	80,048	83,489	80,048
9) Baht 49.1 million loan (2020: Baht 49.1 million),				
repayable monthly until the year 2026.	49,121	49,121	49,121	49,121
Loans of the Singapore Subsidiaries				
10) USD 3.8 million loan (2020: USD 4.2 million),				
repayable quarterly until the year 2023.	119,090	126,869	• -	-
11) USD 5.0 million loan (2020: USD 5.3 million),				
repayable quarterly until the year 2025.	157,998	159,900	-	-
12) USD 3.9 million loan (2020: USD 4.1 million),				
repayable quarterly until the year 2025.	121,547	123,008	-	-
13) USD 5.4 million loan (2020: USD 5.7 million),				
repayable quarterly until the year 2025.	171,168	173,227	-	-
14) USD 1.1 million loan (2020: USD 1.2 million),				
repayable quarterly until the year 2024.	34,026	34,798	-	-
15) USD 1.2 million loan (2020: USD 1.2 million),				
repayable quarterly until the year 2025.	36,294	36,973	-	-
Loan of the Hong Kong Subsidiary				
16) HKD 8.7 million loan (2020: HKD 9.6 million),				
repayable monthly until the year 2023.	35,092	37,376	-	-
Total	1,855,999	3,163,292	1,180,784	2,471,141
Less: Current portion (105 lot)	(548,036)	(1,210,574)	(295,335)	(1,031,771)
Long - term loans, net of chirent-portion	1,307,963	1,952,718	885,449	1,439,370

toans carry interest at rates based on LIBOR or SIBOR.

DIRECTOR

Mr.Sutep Transhidsin Director

Movements in the long - term loans during the three - month period ended 31 March 2021 are summarized below:

		(Unit: Thousand Baht)
	Consolidated	Separate
	financial statements	financial statements
Beginning balance as at 31 December 2020 (audited)	3,163,292	2,471,141
Add Borrowings	-	-
<u>Less</u> Repayments	(1,392,722)	(1,347,698)
Exchange differences on translating financial statement	85,429	57,341
Ending balance as at 31 March 2021		
(unaudited but reviewed)	1,855,999	1,180,784


These loans have been secured by the mortgage of most of the vessels of the Group and the property of subsidiaries, and guaranteed by the Company.

The loan agreements contain certain covenants and restrictions pertaining to matters such as the maintenance of financial ratios and shareholding structure.

As at 31 March 2021, the Group and the Company had the remaining credit line of long - term loans are as follows:

In October 2018, the Company had entered into long - term loan agreement with a local financial institution. This loan has credit line of USD 6.5 million (31 March 2021: approximately Baht 204.78 million) which is for the project of purchase and installation "Sulphur Dioxide Scrubber", the Company has drawn down the loan amounting to USD 4.4 million in March 2019, October 2019 and December 2020.

In September 2020, the Company had entered into long - term loan agreement with a local financial institution. This loan has credit line of Baht 98.2 million Which is for the project of purchase and installation "Sulphur Dioxide Scrubber", the Company has drawn down the loan amounting to Baht 49.1 million in December 2020.



DIRECTOR

#### 13. Lease liabilities

(Unit: Thousand Baht) Consolidated Separate financial statements financial statements 10,573 Lease liabilities as at 31 December 2020 (audited) 1,601,028 Increase (Decrease) during the period: Add Lease payments at the commencement date 518,734 (11,634)Less Deferred interest expenses 153 Add Recognization of deferred interest expenses 19,928 (148,799)(1,156)Less Payments Exchange differences on translating financial statement 80,675 1 Lease liabilities as at 31 March 2021 2,059,932 9,571 (unaudited but reviewed) (3,992)(747,740)<u>Less</u>: Current portion Lease liabilities - net of current portion 1,312,192 5,579

As at 31 March 2021 and 31 December 2020, the Group have commtted to pay the lease under the lease agreements are as follows:

(Unit: Thousand Baht)

#### Consolidated financial statements

As	As at 31 March 2021		As at 31 December 2020		2020
(Unat	(Unaudited but reviewed)		(Audited)		
Deferred			Deferred		
	interest		interest		
Principal	expenses	Total	Principal_	expenses	Total
747,740	72,978	820,718	489,156	67,989	557,145
1,235,775	97,338	1,333,113	1,017,749	102,675	1,120,424
76,417	1,704	78,121	94,123_	2,554	96,677
2,059,932	172,020	2,231,952	1,601,028	173,218	1,774,246

(Unit: Thousand Baht)

Separate financial statements As at 31 December 2020 As at 31 March 2021 (Unaudited but reviewed) (Audited) Deferred Deferred interest interest Principal expenses Total Principal expenses Total 4,539 4,455 4,016 523 3,992 463 6,902 5,579 252 5,831 6,557 345 10,573 868 11,441 9,571 715 10,286



Current portion

1 - 5 yearsOver 5 years

Total

Current portion
1 - 5 years

Over 5 years
Total

DIRECTOR .....

....DIRECTOR

22

#### 14. Provisions for employee benefits


- Movement in the present value of the provisions for employee benefits for the three - month periods ended 31 March 2021 and 2020 are as follows:

•			(Unit: N	Million Baht)
	Consolidated financial statements		Separate financial statements	
	2021	2020	2021	2020
Provisions for employee benefits at beginning of periods	54.23	51.15	50.21	46.90
Current service cost and interest	2.53	2.60	2.34	2.39
Benefits paid	(1.39)	(2.81)	(1.39)	(2.81)
Provisions for employee benefits at end of periods	55.37	50.94	51.16	46.48

- Expenses recognized in the statements of income for the three - month periods ended 31 March 2021 and 2020 are as follows:

(Unit: Million Baht)

	Consolidated financial statements		Separate financial statemer	
	2021	2020	2021	2020
Current service costs	2.32	2.26	2.15	2.08
Interest cost	0.21	0.34	0.19	0.31
Total	2.53	2.60	2.34	2.39



... DIRECTOR

- Principal actuarial assumptions as at 31 March 2021 and 31 December 2020 are as follows:

	Percent		
	Consolidated	Separate	
	financial statements	financial statements	
Discount rate	1.57 - 1.59	1.57	
Salary increase rate	3 - 6.00	4 - 6.00	
Employee turnover rate	0 - 25.00*	0 - 25.00*	
Mortality rate	TMO2017**	TMO2017**	

- \* Based on the weighted average by age group of employees
- \*\* Reference from TMO2017: Thai Mortality Ordinary Table of 2017
- Sensitivity analysis of significant actuarial assumptions

Significant actuarial assumptions for sensitivity analysis are discount rate, salary increase rate, employee turnover rate and mortality, while holding all other assumptions constant. The sensitivity analysis of change in the relevant actuarial assumption that were reasonably possible as of 31 March 2021 as follows:

- If the discount rate increases (decrease) by 1%, the provisions for employee benefits in Consolidated financial statements would decrease Baht 1.35 million (increase Baht 1.55 million) and Separate financial statements would decrease Baht 1.26 million (increase Baht 1.45 million).
- If the salary increase rate increases (decrease) by 1%, the provisions for employee benefits in Consolidated financial statements would increase Baht 1.72 million (decrease Baht 1.52 million) and Separate financial statements would increase Baht 1.60 million (decrease Baht 1.41 million).
- If the employee turnover rate increases (decrease) by 10%, the provisions for employee benefits in Consolidated financial statements would decrease Bath 0.42 million (increase Bath 0.47 million) and Separate financial statements would decrease Bath 0.39 million (increase Bath 0.43 million).
- If the life expectancy increases (decrease) by one year for all employees, the provisions for employee benefits in Consolidated financial statements would increase Baht 0.06 million (decrease Baht 0.06 million) and Separate financial statements would increase Baht 0.06 million (decrease Baht 0.05 million).

In presenting the above sensitivity analysis, the present value of the provisions for employee benefits has been calculated by using the same method that applied in calculating the provisions for employee benefits recognized in the statement of financial position.



ate Tanthuwaiiii

Director

MI DIRECTOR

R


Mr.Sutep Tranantasin Director

#### 15. Related party transactions

- a) The Group has business dealings with its customers through regional shipping agents (third parties and related companies) of which a substantial part is through its related companies, which have been concluded on commercial terms and bases agreed upon in the ordinary course of businesses between the Group and those companies.
- b) In addition to the matter discussed in a), during the periods, the Group had other significant business transactions with its related parties. The transactions are summarised below:

(Unit: Million Baht)

_	For the three - month periods ended 31 March				_
	Conso	lidated	Sep	arate	
_	financial	statements	financial	statements	_
	2021	2020	2021	2020	Pricing policy
Transactions with subsidiary					
Charter freight income	-	-	380	291	Market price as at agreement date
Ship management fee	-	-	2	3	Price approximates market price
Transactions with related parties					
Commission expenses	57	26	-	-	Price approximates market price
Terminal operating service	65	56	-	-	Price per tariff minus volume discount
Logistic service fees	9	6	-	-	Price approximates market price
Office rental and service expenses	3	2	2	2	Contract price



Director

**DIRECTOR** 

25

The outstanding balances of the above transactions have been presented in the statements of financial position as follows:

(Unit: Million Baht)

	Consolidated fin	ancial statements	(Unit: Million Baht) Separate financial statements		
	As at 31 March	As at 31 December	As at 31 March	As at 31 December	
	2021	2020	2021	2020	
	(Unaudited	(Audited)	(Unaudited	(Audited)	
	But reviewed)	(11011100)	But reviewed)	(	
Trade receivables - related parties	,		·		
Subsidiary					
RCL Feeder Pte. Ltd.	-	-	2,002	1,542	
Related parties					
Ngow Hock Co., Ltd.	206	160	_	-	
Tian Asia Co., Ltd.	3	<u>-</u>	-	-	
,	209	160		-	
Other receivables - related parties					
- Receipt on behalf of the Company					
Subsidiary					
RCL Feeder Pte. Ltd.	_	_	298	255	
- Advances payment					
Subsidiary  DOL Chimmon and Pto Ltd			7	5	
RCL Shipmanagement Pte. Ltd.				. = = = = =	
Other current assets - short - trem loan					
Associates		_			
N - Square RCL Logistics Co., Ltd.	2	2	-	-	
Pu Chao Container Terminal Co., Ltd.	3			·	
	5	2	-	-	
Trade payables - related parties					
Related parties		·			
Ngow Hock Co., Ltd.	-	1	-	-	
RCL Agencies East India Private Limited	12	5	-	-	
RCL Agencies (India) Private Limited	. 5	2	-	-	
Others	4	5	. <del></del> _		
	21	13	-	-	
Advance receipt from related parties					
<u>Subsidiaries</u>					
RCL Feeder Pte. Ltd.	-	-	6,356	3,917	
RCL Shipmanagement Pte. Ltd.	<u>-</u>	<u>-</u>	1,228	1,060	
		· <del></del> -	7,584	4,977	

Short - term loans to associates bears the interest rate of 4% and 7% per annum.

Mr. Sumate Tanthuwanit Director ... DIRECTOR

#### c) Management and directors benefit expenses

Management and directors benefit expenses consist the benefits paid to the Company's management and directors such as salaries and related benefit including the benefit paid by other means. The Company's management are the persons who are defined under the Securities and Exchange.

Management and directors benefit expenses for the three - month periods ended 31 March 2021 and 2020 are as follows:

(Unit: Million Baht)

	Consolidated fin	ancial statements	Separate financial statement		
	2021	2020	2021	2020	
Short - term employee benefits	16	10	6	6	


#### 16. Tax income (expenses)

The Company has been granted various tax privileges by the Board of Investment under the Investment Promotion Act. B.E. 2520. These include exemption from corporate income tax on profits for a period of 8 years for certain operations. In addition, since 1999 shipping profits have been exempted from income tax.

The corporate income tax rate being used by the Company and its subsidiaries in Thailand 20% on the net income of those operations which are not eligible for the above tax exemption.

Corporate income tax of the overseas subsidiaries and associate has been calculated by applying the applicable statutory rates of the relevant countries.

As at 31 March 2021 and 31 December 2020 the Group has deductible temporary differences, temporary differences arising from exchange difference occurring while translating financial statements in functional currency into presentation currency, allowance for impairment of investment, provisions for employee benefits and unused tax losses totaling Baht 219.42 million and Baht 267.48 million, respectively, (The Company: Baht 98.17 million and Baht 38.99 million, respectively). However, the Group did not recognize deferred tax assets as the Group believes that it is not probable that future taxable profit will be available to allow the entire deferred tax assets to be utilized including almost income of the Group being exempted from income tax, except a subsidiary in Thailand which recognized deferred tax assets amounted Baht 4.18 million and Baht 3.74 million, respectively.



Tax income (expense) for the three - month periods ended 31 March 2021 and 2020, consisted of:

			(Unit: Tho	usand Baht)
	Consolidated		Separate	
	financial statements		financial statement	
	2021	2020	2021	2020
Current tax expense	(3,195)	(2,554)	-	-
Deferred tax income (expense) of temporary differences	438	42		
Tax income (expense) reported in the statement of income	(2,757)	(2,512)	-	

As at 31 March 2021 and 31 December 2020, the components of deferred tax assets and liabilities are as follows:

	(Unit: Thousand Baht Consolidated financial statements			
	As at 31 March 2021	As at 31 December 2020		
	(Unaudited	(Audited)		
	but reviewed)			
Deferred tax assets				
Allowance for impairment of investment	3,340	2,940		
Provisions for employee benefits	841	804		
Total	4,181	3,744		
Deferred tax liabilities				
Property and premises, net	9,004	8,657		



Mr.Surfate Tanthuwanit Director

DIRECTOR ...

DIRECTOR

Mr. Sutep Tranantasin
Director

#### 17. Financial information by segment

The Group's operations involve mainly a single industry segment, the business of feeder and vessel operations, and are carried on in geographic areas in Thailand, Singapore, Hong Kong, The People's Republic of China, Taiwan and other countries around the South China Sea. Financial information of the Group presented by geographical segment are as follows:

(Unit: Million Baht)

Conso	lidated	financial	statements

	For the three - month period ended 31 March											
	Thailand		Singapore		Hong Kong		Total		Elimination		Grand Total	
	2021	2020	2021	2020	2021	2020	2021	2020	2021	2020	2021	2020
Revenues from external customers	45	77	7,084	4,117	9	7	7,138	4,201	-	-	7,138	4,201
Inter - segment revenues	380	291	276	265	9	3	665	559	(665)	(559)		
Freight income	425	368	7,360	4,382	18	10	7,803	4,760	(665)	(559)	7,138	4,201
Segment gross profit (loss)	171	110	3,082	146	15	8	3,268	264	4	(1)	3,272	263
Gain on exchange rate											20	45
Gain on sales of assets											1	18
Other income											10	4
Administrative expenses											(342)	(247)
Finance costs											(49)	(81)
Gain (loss) from changes in fair value of der	ivatives										2	(5)
Reversal of impairment loss (impairment los	s) determin	ed in accor	rdance with	TFRS 9							-	4
Share of profit (loss) from investments in ass	sociates										18	5
Share of profit (loss) from investments in joi	int ventures	i									12	10
Tax income (expenses)											(3)	(3)
Profit (loss) for the periods											2,941	13

(Unit: Million Baht)

Thai	land	Sing	apore	Hong	Kong	To	otal	Elimi	nation	Grano	l Total
As at	As at 31 December	As at	As at 31 December	As at	As at 31 December	As at	As at	As at	As at 31 December	As at 31 March	As at 31 December
2021	2020	2021	2020	2021	2020	2021	2020	2021	2020	2021	2020
(Unaudited but reviewed)	(Audited)	(Unaudited but reviewed)	(Audited)	(Unaudited but reviewed)	(Audited)	(Unaudited but reviewed)	(Audited)	(Unaudited but reviewed	(Audited)	(Unaudited but reviewed	(Audited)
5,941	5,730	4,736	4,630	181	175	10,858	10,535	165	159	11,023	10,694
										9,913	7,295
										20,936	17,989



.....DIRECTOR

Property, premises, vessels and equipment, net

Total assets

#### 18. Commitments and contingent liabilities

#### 18.1 Commitments

(a) As at 31 March 2021, the Company and its subsidiary in Thailand have outstanding commitments relating to the lease agreements for buildings and equipment of approximately Baht 22 million in respect of lease agreements, and subsidiaries in Singapore has outstanding commitments of USD 82 million or approximately Baht 2,596 million in respect of the following agreements.

(Unit: Million Baht)

Payment period	Charter hire	Other rental	Total
Within 1 year	1,651	35	1,686
During 1 - 5 years	887	23	910
Over than 5 years			
Total	2,538	58	2,596

As at 31 March 2021, the Group had record commitments under the lease agreements due to the adoption of TFRS 16 as at 1 January 2020. Therefore the Group recognised the remaining lease liabilities previously classified as operating lease at the present value of the lease payments discounted using the Group's incremental borrowing rate, as described in Note 13 to the interim financial statements.

- (b) As at 31 March 2021, a subsidiary in Singapore has bunker purchase commitments amounting to USD 9.8 million or approximately Baht 307.5 million covering the period of April 2021 June 2021 at 4,000 8,000 MT per month.
- (c) As at 31 March 2021, the Company has sulphur scrubber purchase commitments amounting to USD 4.2 million or approximately Baht 130.9 million and a subsidiary in Singapore has 4 vessels purchase commitments amounting to USD 73.6 million or approximately Baht 2,320.0 million.

#### 18.2 Guarantees

As at 31 March 2021, the Company has guarantee obligations of USD 121 million, SGD 6 million and HKD 35 million, or approximately Baht 4,080 million (31 December 2020: USD 121 million, SGD 6 million and HKD 35 million or approximately Baht 3,914 million). These guarantees were issued to secure credit lines of overseas subsidiaries from financial institutions. The subsidiaries have outstanding guarantees totaling USD 22 million and HKD 9 million, or approximately Baht 749 million (31 December 2020: USD 24 million and HKD 10 million or approximately Baht 784 million).

#### 19. Capital management

The primary objective of the Company's capital management is to ensure that it has an appropriate financial structure and preserves the ability to continue its business as a going concern.

The Company manages its capital position with reference to its debt - to - equity ratio also to comply with a condition in the long - term loan agreements, which require the Company to maintain a consolidated debt - to - equity ratio of not more than 1.5:1.

As at 31 March 2021, the Group's debt - to - equity ratio was 0.67:1 (31 December 2020: 0.98:1) and the Company's was 1.38:1 (31 December 2020: 1.24:1).

DIRECTOR A

.....DIRECTOR

30

#### 20. Functional currency financial statements

The USD functional currency statements of financial position as at 31 March 2021 and 31 December 2020 and the statements of income for the three - month periods ended 31 March 2021 and 2020, are as follows:

#### Regional Container Lines Public Company Limited and its subsidiaries

#### Statements of financial position

As at 31 March 2021

(Unit: Thousand USD)

	Consc	lidated	Separate		
	financial	statements	financial	statements	
	As at	As at	As at	As at	
	31 March 2021	31 December 2020	31 March 2021	31 December 2020	
	(Unaudited	(Audited)	(Unaudited	(Audited)	
	but reviewed)		but reviewed)		
Assets				•	
Current assets					
Cash and cash equivalents	100,667	85,631	24,855	6,274	
Trade receivables - unrelated parties	87,928	72,632	162	261	
Less: allowance for doubtful accounts	(1,760)	(1,760)	-	-	
Trade receivables - unrelated parties, net	86,168	70,872	162	261	
Trade receivables - related parties	6,633	5,291	63,549	51,041	
Other receivables	13,781	9,538	10,065	9,161	
Material supplies	9,474	6,205	551	554	
Other current assets	1,710	1,480	9	10	
Total current assets	218,433	179,017	99,191	67,301	
Non - current assets			,		
Other non - current financial assets	338	338	-	-	
Property investments held for investment	153	154	-	-	
Investments in subsidiaries, net	-	-	204,279	204,279	
Investments in associates	7,732	7,131	1,663	1,663	
Investments in joint ventures	2,599	2,212	-	-	
Other non - current receivables	905	1,090	-	-	
Property and premises, net	9,131	9,207	13	13	
Vessels and equipment, net	340,746	344,809	188,520	189,627	
Right - of - use assets, net	61,525	49,456	294	327	
Intangible assets, net	68	-	-	-	
Other non - current assets					
- Payment of advances for vessels and equipment	22,638	1,858	1,728	1,858	
- Others	269	266	84	89	
Total non - current assets	446,104	416,521	396,581	397,856	
Total assets  Total assets	664,537	595,538	495,772	465,157	

Mr.Sumaje Tanthuwanit
Director


#### Regional Container Lines Public Company Limited and its subsidiaries

#### Statements of financial position (continued)

As at 31 March 2021

(Unit: Thousand USD)

	Consc	olidated	Separate			
	financial	statements	financial	statements		
	As at	As at	As at	As at		
	31 March 2021	31 December 2020	31 March 2021	31 December 2020		
	(Unaudited	(Audited)	(Unaudited	(Audited)		
	but reviewed)		but reviewed)			
Liabilities and shareholders' equity						
Current liabilities						
Short - term loans from financial institutions	1,000	3,550	-	-		
Trade payables - unrelated parties	124,612	112,245	2,428	2,422		
Trade payables - related parties	679	417	-	-		
Other payables						
- Accrued expenses	7,079	11,071	2,882	4,686		
- Advance receipt	-	35	240,712	164,797		
- Payable on purchase of assets	2,403	2,025	1,709	1,040		
Current portion of long - term loans	17,395	40,076	9,374	34,157		
Current portion of lease liabilities	23,734	16,194	127	133		
Income tax payable	59	19	-	-		
Other current financial liabilities	159	235	159	235		
Other current liabilities	5,386	5,745	88	120		
Total current liabilities	182,506	191,612	257,479	207,590		
Non - current liabilities						
Long - term loans, net of current portion	41,516	64,645	28,105	47,651		
Lease liabilities, net of current portion	41,650	36,809	177	217		
Deferred tax liabilities	286	287	-	-		
Provisions for employee benefits	1,757	1,795	1,624	1,662		
Total non - current liabilities	85,209	103,536	29,906	49,530		
Total liabilities	267,715	295,148	287,385	257,120		



DIRECTOR

Mr. Sutep Tranantasin
Director

#### Regional Container Lines Public Company Limited and its subsidiaries

#### Statements of financial position (continued)

As at 31 March 2021

(Unit: Thousand USD)

	Conso	lidated	Separate		
	financial	statements	financial	statements	
	As at	As at	As at	As at	
	31 March 2021	31 December 2020	31 March 2021	31 December 2020	
	(Unaudited	(Audited)	(Unaudited	(Audited)	
	but reviewed)		but reviewed)		
Shareholders' equity					
Share capital					
Registered					
828,750,000 ordinary shares	25,834	25,834	25,834	25,834	
Issued and fully paid - up					
828,750,000 ordinary shares	25,834	25,834	25,834	25,834	
Share premium	173,890	173,890	173,890	173,890	
Retained earnings					
Appropriated - legal reserve	2,102	2,102	2,102	2,102	
Unappropriated	236,945	140,337	6,561	6,211	
Other components of equity	(42,127)	(41,971)	_		
Total equity of parent Company's shareholders	396,644	300,192	208,387	208,037	
Non - controlling interests	178	198		<u> </u>	
Total shareholders' equity	396,822	300,390	208,387	208,037	
Total liabilities and shareholders' equity	664,537	595,538	495,772	465,157	

TONOMAL CONTAME

Mr. Sumate Tanthuwanit

Director

.....DIRECTOR

Mr.Sutep Tranantasin Director

Separate

#### Regional Container Lines Public Company Limited and its subsidiaries

Statements of income

For the three - month period ended 31 March 2021

(Unit: Thousand USD)

	For the three - month periods ended 31 March		For the three - month periods ended 31 March	
· · · · · · · · · · · · · · · · · · ·	2021	2020	2021	2020
Revenues				
Freight income	234,442	133,654	12,758	10,613
Others income				
Gain on exchange rate	647	1,418	-	1,203
Gain on sales of assets	39	582	-	-
Interest income	18	25	6	-
Others	279	77	-	
Total revenues	235,425	135,756	12,764	11,816
Expenses				
Cost of freight and operations	126,980	125,273	7,436	7,341
Administrative expenses	11,219	7,857	3,560	2,059
Other expense - loss on exchange rate		-	727	<u>-</u>
Total expenses	138,199	133,130	11,723	9,400
Profit (loss) from operating activities	97,226	2,626	1,041	2,416
Finance costs	(1,607)	(2,588)	(767)	(1,296)
Gain (loss) from changes in fair value of derivatives	. 76	(156)	76	(156)
Reversal of impairment loss (impairment loss)				
determined in accordance with TFRS 9	1	126	-	-
Share of profit (loss) from investments in associates	601	171	-	-
Share of profit (loss) from investments in joint ventures	386	305	· -	
Profit (loss) before income tax expenses	96,683	484	350	964
Tax income (expenses)	(91)	(80)		_
Profit (loss) for the periods	96,592	404	350	964
Profit (loss) for the periods attributable to:				<del> </del>
Equity holders of the parent	96,608	390	350	964
Non - controlling interests	(16)	14	-	-
	96,592	404	350	964
Basic earnings (loss) per share	<del></del>			
Profit (loss) attributable to equity holders of the parent (USD)	0.1166	0.0005	0.0004	0.0012
The weighted average number of ordinary shares (Thousand share)	828,750	828,750	828,750	828,750

Consolidated

DIRECTOR

Mr.Surnate Tanthuwanit Director DIRECTOR

#### 21. Events after the reporting period

- 21.1 On 9 April 2021, the Company signed agreement to purchase the second hand container vessel "RATANA THIDA" size 1,094 TEU, build in year 1996 with amounting to Baht 73.6 million or approximate USD 2.3 million which is the scrap value price from Tian Asia Co., Ltd. and paid 10% of contract price for amounting to Baht 7.36 million or approximate USD 0.23 million.
- 21.2 At the Annual General Meeting of Shareholders held on 23 April 2021, the shareholders approved to pay dividend amounted Baht 414.38 million at Baht 0.50 per share.

#### 22. Approval of financial statements

These interim financial statements were authorized for issue by the Company's Board of Directors on 14 May 2021.

DIRECTOR

MT DIRECTOR

Mr.Sutep Tranantasin
Director